

ONLINE PAYMENTS

Effective October 2020, payments of certain court fees may be made online using Pay.gov, a program of the U.S. Department of the Treasury, Bureau of the Fiscal Service, that facilitates payments to various government agencies.

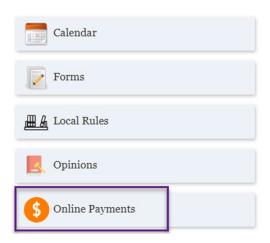
Pay.gov will process payments of court fees using the payor's debit card, electronic payment from a bank account (ACH), or PayPal[®]. Credit cards are not accepted.

Online payments may be made for filing fee installment payments, copy requests, including certification and exemplification, fees for amending schedules and creditor lists, and reproduction of audio recording of court hearings. Contact the Clerk's Office at (808) 522-8100 if you do not know the exact payment amount.

NOTE:

- ➤ Registered ECF users must continue to pay filing fees through the CM/ECF system when filing a document requiring a fee.
- This payment option may **not** be used for Chapter 13 plan payments.

On the court's home page, click on the Online Payments button.



On the next screen, click where prompted.

Online Payments

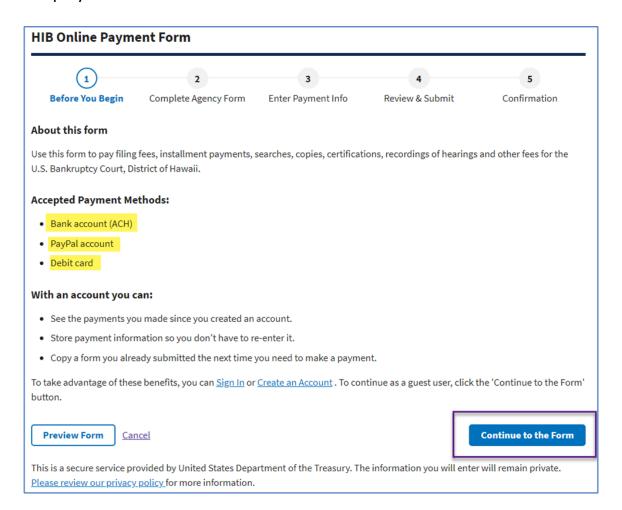
Payment of court fees (filing fees and installment payments, recordings of hearings, etc.) may be paid online with a debit card, ACH (electronic payment from a bank account), or PayPal. For more information about obtaining copies of documents, click here. You may also verify the amount of the fee due by calling (808) 522-8100.

Online payment uses Pay.gov, a program of the U.S. Department of the Treasury, Bureau of the Fiscal Service, that facilitates payments to various government agnecies.

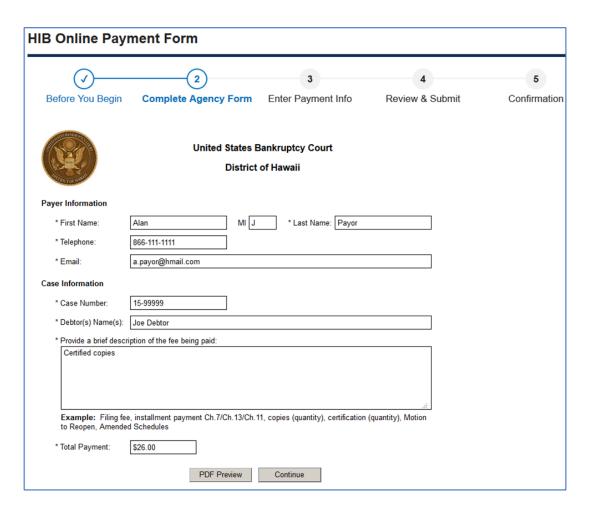
- This payment option may <u>not</u> be used for chapter 13 plan payments to the trustee.
- · Registered ECF users must continue to submit payment through the ECF system.

Click here to make an online payment.

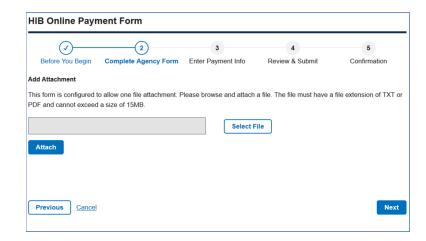
This will bring you to an online payment form page for the Hawaii Bankruptcy Court. Click to continue to the form.



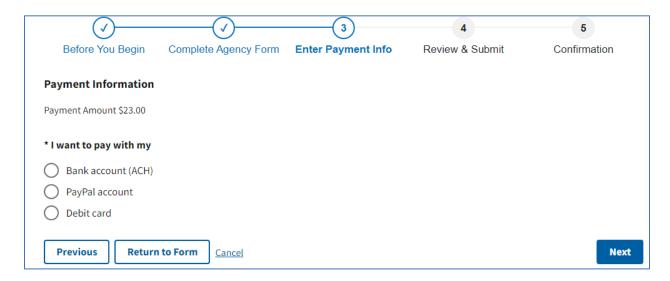
Fill in the information requested on the form. Contact the Clerk's Office at (808) 522-8100 if you do not know the payment amount. Preview the PDF or click to continue.



Although this should not be necessary, you have the opportunity on the next screen to attach a PDF or .TXT file.



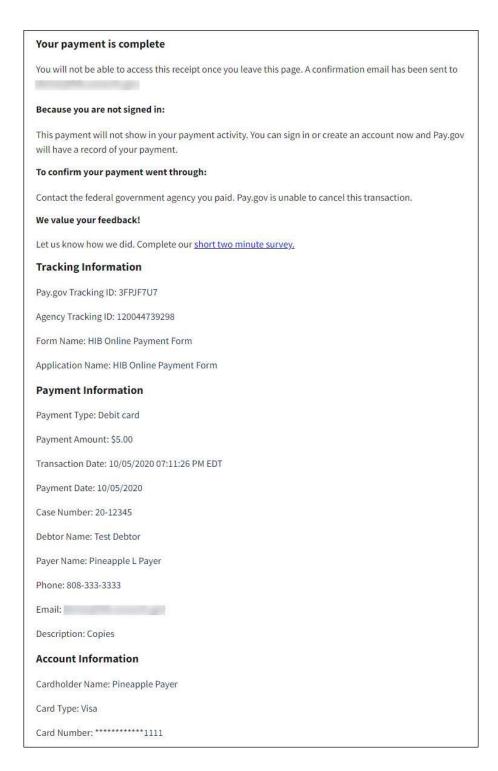
On the next screen, you will be prompted to select the method of payment: Bank account (ACH), PayPal account, or Debit card.



The following screens will depend on which payment method you selected. Complete the account information requested.

After providing that information and continuing to the next screen, you will be able to review the information before submitting to complete the transaction. The final screen will confirm the payment. A sample confirmation of your payment is shown on the next page. Print or save the confirmation for your records.

Note: If you frequently make payments to the court - for example, payments for certified copies of documents - you may wish to create an account with Pay.gov. With an account you can save your payment information as well as access a history of payments made. There is a link to create an account on the initial Pay.gov page.



If you need help, there is contact information at the bottom of each page:

